

Dynisco Melt Temperature Probe Series DYMT







Description

The Melt Thermocouple Series DYMT is especially designed to meet the requirements of the polymer industry. The flexible design of this series allows the use in extrusion and injection molding process.

The mounting thread is compatible with the threads used for melt pressure measurement. Therefore, the DYMT series is ready for use in most extrusion systems.

The blade style thermocouples feature a unique blade design which reduces friction in the melt stream, the special rotation design of the blade allows low friction installation.

The Melt Thermocouple Series DYMT is also available with dual TC or RTD.

Features

- Rugged design
- Designed especially for the polymer industry

1000 bars max. pressure

Various TC and RTD

Flush or blade style

Blade can be positioned in flow direction

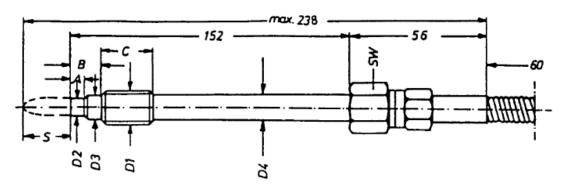
Various threads available

DYNISCO pressure transducer mounting hole compatible

Technical Data / Operating Data					
Thread:	1/2"-20 UNF, M18 x 1.5 or M14 x 1.5				
Stem Length:	152 mm standard, others on request				
Blade Length:	2.5 - 30 mm, on request				
Material in Contact with Media:	15-5 Mat. No 1.4545				
Electrical Characteristics					
Thermocouple:	J, K, L, other types on request				
RTD:	wireable as 2-, 3- or 4-wire				
Connector:	IEC-Connector for Thermocouples, DIN-Connector for RTD				
Pipe Connection:	Straight or 90° angled				
Cable Length:	75 mm, others on request				

Dimensions

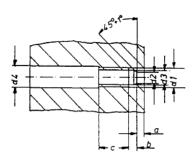
Melt Temperature Probe



D1	D2	D3	D4	Α	В	С	SW
M14 x 1.5	8-0.05	12 ^{-0.1}	12 ^{-0.5}	6 ^{-0.25}	12	20	19
M18 x 1.5	10 ^{-0.05}	16 ^{-0.1}	16 ^{-0.5}	6 ^{-0.25}	14	20	19
1/2-20UNF-2A	7.8-0.05	10.5 ^{-0.05}	11-0.5	5.3+0.25	11	16	19

Mounting Hole

D1	D2	D3	D4	А	В	С
M14 x 1.5	8.1+0.05	12.1+0.1	16	6.15 min.	4 max.	25
M18 x 1.5	10.1+0.05	16.3+0.2	20	6.15 min.	4 max.	25
1/2-20UNF-2A	7.92+0.05	11.5 ^{+0.1}	13	5.7 min.	3.2 max.	19



C€ ERE





Azurr-Technology, s.r.o.

Dolní Bečva 579 756 55 7 Česká republika

in **y** f o

Tel.: +420 57
Tel.: +420 57
Email info@azu

+420 571 647 228 +420 571 647 310 info@azurr-tech.cz www.azurr-tech.cz

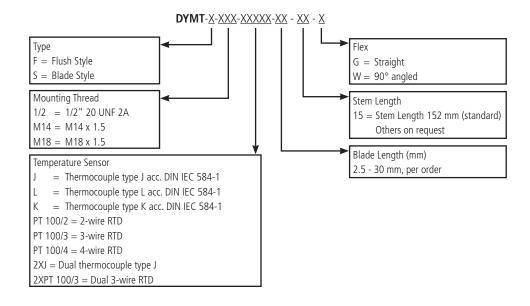
Mounting Instructions

Maximum mounting torque 40 Nm!

Under the following conditions:

- Avoid bending during screw into the mounting hole
- During screw out of the outer tube, avoid torsion at the inner tube
- Before mounting, ensure that the mounting hole is free from plastic residue

Ordering Guide







+420 571 647 310

info@azurr-tech.cz

www.azurr-tech.cz

Tel.:

Email



756 55